## INSTRUCTION MANUAL

# GC4 G26 A1 BLK/DST









GOS-V1 Retractable Stock

All G&G products are complied with CE and RoHS 2.0. G&G Armament is also a certified manufacturer of ISO 9001.

## A WARNING !!

- Stop shooting when the battery power is low.
- Do not adjust the motor without authorization or by certified technician.
- Adult supervision required.
- Always wear eye protection when using this product.
- Misuse or careless handling of this product may cause injury.
- May be hazardous up to 50 meters.
- This product is intended for users 18 years or older.
- Read all instructions before using this product.
- The buyer and the user of this product shall adhere to all local laws regulating the usage and the ownership of airsoft guns.

Do not remove upper hand guard before gas tube knob is pulled to the end to id damage on the knob.



## RECOMMENDED **BATTERY TYPE**

**Folding Front Sight** 

G-11-088 Ni-MH 9.6V 1600mAh (Two-Piece)


**Handguard** 





**Trigger Guard** 


- . Please utilize a quality battery with CE approval to
- 2. Please use either 8.4V or 9.6V battery, if different voltage used, it might damage the product.
- **CHARGING &**

**INSTALLING BATTERIES** 











**Folding Rear Sight** 





**Charging Handle** 

It is strongly recommended to use G&G BB pellets only. Using low quality BB pellets will shorten product life and void product warranty.









## **HOP-UP ADJUSTMENT**

FIRING MODE & SAFETY

Do not catch your fingers in the dummy bolt. Never hold the gun sideways as the BB pellets will curve right or left.

Too much Hop-up.

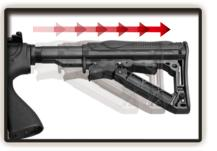
X (Turn the adjust lever toward Normal)



Keep the selector on Safe mode until you are ready to shoot.

RETRACTABLE STOCK (GOS-V1)











## **INSTRUCTION MANUAL**

# GC4G25A1BUX/DST



## **TAIWAN**

Sales Dept. sales@guay2.com , b2b@guay2.com **Technology Support Dept.** support@guay2.com PR Dept. pr@guay2.com

Chang | Tel: +886-4-798-9000 | Fax: +886-4-798-9900 Hua No.999, Zhonghua Rd. Shengang Township, Headquarter Changhua County 50955, Taiwan (R.O.C.)

Dealer

## SIGHT ADJUSTMENT







## WHEN BB PELLETS ARE CLOGGED



## TROUBLE SHOOTING





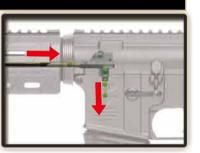
Do not use CRC-556, WD40 or other

For maintenance, use the silicon oil on the air nozzle, do not use other









- Adult supervision required for users who are under 18 years of age. ownership of airsoft guns.
- All products in this manual are imitation firearms and are not intended nor represented to be comparable in design, appearance, or function to any actural firearm offered by other manufacturers.
  - essories pictured are not always included with product.
- Product names are trademarks of G&G, which has no affiliation to, and is not associated, or sponsored by any manufacturer of actual or imita-
- Products may vary form those pictured.

► E-Mail: support@guay2com

▶ You may purchase all of the groups' parts from G&G support Dep.

## **PARTS LIST** GC4 G26 - 01 Flash Suppressor GC4 G26 - 11 Front Frame Lock Pin Set GC4 G26 - 02 Front Barrel Set GC4 G26 - 03 Lower Handguard Set

GC4 G26 - 04 Upper Handquard Set GC4 G26 - 05 Hop-up Set GC4 G26 - 06 Slip Ring

GC4 G26 - 07 Inner Barrel **GC4 G26 - 08** Upper Receiver Set **GC4 G26 - 09** Charging Handle Set GC4 G26 - 10 Port Cover Set

GC4 G26 - 12 Bolt Catch Set GC4 G26 - 13 Selector Lever Set GC4 G26 - 14 Magazine Catch Set GC4 G26 - 15 Stock Washer

GC4 G26 - 16 Enhanced Rod Set GC4 G26 - 17 Gmag-v1 Magazine GC4 G26 - 18 Lower Receiver Set GC4 G26 - 19 Trigger Guard Set

GC4 G26 - 20 Selector Plate

TROUBLE SHOOTING

GC4 G26 - 21 Rear Frame Lock Pin Set GC4 G26 - 22 Grip Set GC4 G26 - 23 Motor

GC4 G26 - 24 Grip Bottom Set GC4 G26 - 25 Gos-v1 Stock Set GC4 G26 - 26 Gear Box Set

GC4 G26 - 27 Barrel Base Set GC4 G26 - 28 Selector Plate

**GC4 G26 - 29** Rear Sight

**GC4 G26 - 30** Front Wire

no pellet can be fired Shooting distance becomes shorter Use the genuine G&G Pellets

No operation at all onsult your dealer or G&G for overhaul maintenance, part placement (gear,etc.) or repair. Too loud operating noise Pellets being fallen out from If gun gets wet